The ALSPAC Study

CCXC File

DATA COLLECTED FROM THE QUESTIONNAIRE

Internet Use

Prepared by

Philip Conway

Documentation giving frequencies, background and instructions for use.

February 2011

©University of Bristol

Introduction and methodology

Contents

This questionnaire was completed online by Young Persons (YPs) through Bristol Online Surveys (BOS: http://www.survey.bris.ac.uk/). Screenshots of the questionnaire are included in an appendix at the end of this document (pp.66-71).

The questionnaire comprises eight webpages, three of which are administrative and contain no questions (pages 1, 2 and 8 – see appendix). Questions 1-5 ask how much of YPs' time is occupied by Internet use. Question 6 asks what kinds of material YPs have encountered when using the Internet. Questions 7-14 ask what online sites/services YPs use. Questions 15 and 16 ask about YPs' opinions with regard to online privacy. Questions 17-19 ask about YPs' membership/use of social networking sites. Question 20 asks about restrictions YPs' parents may have placed upon their Internet use.

In the dataset variables CCXC001 to CCXC006 concern the administration of the questionnaire, CCXC010 to CCXC452 form the data of the questionnaire itself and CCXC500 to CCXC801 form the standard data provided for all core cases on all YP datasets regardless of whether each core case completed the questionnaire or not.

Frequency tables for CCXC001 to CCXC452 are included below. No coding instructions are included as these are not necessary for an online questionnaire. Editing instructions are uniform unless otherwise stated. The uniform instructions are detailed on p.5.

Questionnaire versions

There is only one version of this questionnaire.

Administration

A letter was sent to YPs with a password to access the questionnaire on the BOS website. The letters were sent on the following dates in the corresponding quantities:

Date	Quantity
04/03/2010	500
09/03/2010	500
30/03/2010	1000
19/04/2010	1000
29/04/2010	1000
18/05/2010	2000
08/06/2010	2000
01/07/2010	1000
02/07/2010	787

9787 letters were sent out in total. No reminders were sent.

Sample & response rates

There are a total of 14,746 records on this release file. This number is made up of the 14,676 foetuses in the core ALSPAC sample (regardless of whether they were sent the letter or completed the questionnaire) plus 70 eligible YPs not in the core sample for whom questionnaires were sent out (non-core cases who were sent a letter but did not complete the questionnaire were not included).

Of the 14,676 foetuses in the core ALSPAC sample 14,062 were live born. The letter inviting YPs to complete the Internet Use questionnaire was sent to 9,299 (66%) of these YPs. As of 8th February 2011 the online questionnaire has been completed by 1,514 (16%) of the live born YPs in the core sample who were sent the questionnaire. Including the additional cases not in the core sample this gives an overall response rate to date of 17% (1,584 responses from 9,369 total invitations).

For further information on the ALSPAC sample please see section 5 of the "Guide to ALSPAC data" which can be found in the "Collaborator Pack" on the ALSPAC documentation CD.

Built file version history

Version 1 – February 2011

Administrative variables

CCXC001 Letter sent

		Frequency	Percent	Valid Percent	Cumulative Percent
Valid	1 Yes	9369	63.5	63.5	63.5
	2 No	5377	36.5	36.5	100.0
	Total	14746	100.0	100.0	

CCXC002 Questionnaire completed (as of 08/02/2011)

					Cumulative
		Frequency	Percent	Valid Percent	Percent
Valid	1 Yes	1584	10.7	16.9	16.9
	2 No	7785	52.8	83.1	100.0
	Total	9369	63.5	100.0	
Missing	-2 Letter not sent	5377	36.5		
Total		14746	100.0		

CCXC003 Questionnaire version

=					Cumulative
		Frequency	Percent	Valid Percent	Percent
Valid	1 Version 1	1584	10.7	100.0	100.0
Missing	-10 Not completed	13162	89.3		
Total		14746	100.0		

CCXC File CCXC004 Age in months of YP at completion of questionnaire

	Age in months of YP				Cumulative
		Frequency	Percent	Valid Percent	Percent
Valid	207	4	.0	.3	.3
	208	19	.1	1.2	1.5
	209	46	.3	2.9	4.4
	210	56	.4	3.5	7.9
	211	71	.5	4.5	12.4
	212	104	.7	6.6	18.9
	213	90	.6	5.7	24.6
	214	73	.5	4.6	29.2
	215	73	.5	4.6	33.8
	216	87	.6	5.5	39.3
	217	75	.5	4.7	44.1
	218	88	.6	5.6	49.6
	219	80	.5	5.1	54.7
	220	70	.5	4.4	59.1
	221	68	.5	4.3	63.4
	222	86	.6	5.4	68.8
	223	77	.5	4.9	73.7
	224	64	.4	4.0	77.7
	225	74	.5	4.7	82.4
	226	90	.6	5.7	88.1
	227	76	.5	4.8	92.9
	228	56	.4	3.5	96.4
	229	24	.2	1.5	97.9
	230	21	.1	1.3	99.2
	231	4	.0	.3	99.5
	232	6	.0	.4	99.9
	233	2	.0	.1	100.0
	Total	1584	10.7	100.0	
Missing	-10 Not completed	13162	89.3		
Total		14746	100.0		

Internet Use

<u>Coding</u>: Coding instructions are not applicable for data collected online because multiple ticks, etc. cannot occur.

Editing: Values for cases that did not complete the questionnaire were set to -10 ('Not completed'). Values for cases that did complete the questionnaire but not this particular question were set to -1 ('NS/NA').

CCXC010 Q1: Internet access at home

		Frequency	Percent	Valid Percent	Cumulative Percent
Valid	1 Yes	1574	10.7	99.4	99.4
	2 No	10	.1	.6	100.0
	Total	1584	10.7	100.0	
Missing	-10 Not completed	13162	89.3		
Total		14746	100.0		

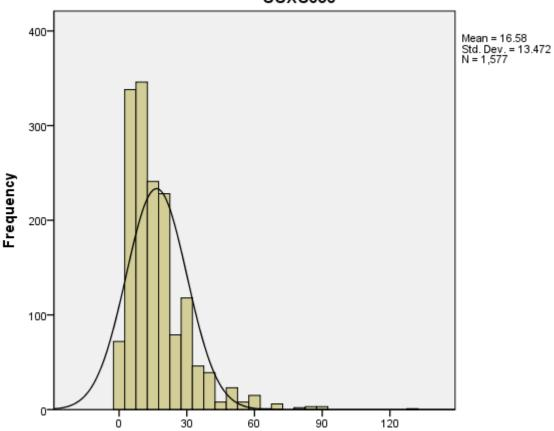
CCXC011 Q1_a: When YP first got the Internet at home

		Frequency	Percent	Valid Percent	Cumulative Percent
Valid	1 Less than 6 months ago	13	.1	.8	.8
	2 Between 6 months and 1 year	18	.1	1.1	2.0
	3 Between 1 and 2 years ago	20	.1	1.3	3.2
	4 More than 2 years ago	1523	10.3	96.8	100.0
	Total	1574	10.7	100.0	
Missing	-10 Not completed	13162	89.3		
	-1 NS/NA	10	.1		
	Total	13172	89.3		
Total		14746	100.0		

CCXC File CCXC020 Q2_RCD: Approx length of time in years YP has been using Internet

-					Cumulative
		Frequency	Percent	Valid Percent	Percent
Valid	1	6	.0	.4	.4
	2	9	.1	.6	1.0
	3	27	.2	1.7	2.7
	4	75	.5	4.8	7.4
	5	214	1.5	13.6	21.0
	6	231	1.6	14.7	35.7
	7	267	1.8	17.0	52.6
	8	303	2.1	19.2	71.9
	9	103	.7	6.5	78.4
	10	242	1.6	15.4	93.8
	11	30	.2	1.9	95.7
	12	44	.3	2.8	98.5
	13	11	.1	.7	99.2
	14	7	.0	.4	99.6
	15	3	.0	.2	99.8
	16	1	.0	.1	99.9
	17	2	.0	.1	100.0
	Total	1575	10.7	100.0	L.
Missing	-10 Not completed	13162	89.3		
	-1 NS/NA	9	.1		
	Total	13171	89.3		
Total		14746	100.0		

CCXC030



Q3_RCD: Number of hours spent online per week

CCXC040 Q4_a: Total amount of time online taken up by information searching (e.g. for school or work, looking up news)

		Frequency	Percent	Valid Percent	Cumulative Percent
Valid	1 None	90	.6	5.7	5.7
	2	215	1.5	13.6	19.3
	3	265	1.8	16.7	36.0
	4	224	1.5	14.1	50.1
	5	222	1.5	14.0	64.1
	6	166	1.1	10.5	74.6
	7	152	1.0	9.6	84.2
	8	162	1.1	10.2	94.4
	9	55	.4	3.5	97.9
	10 Almost All	33	.2	2.1	100.0
	Total	1584	10.7	100.0	
Missing	-10 Not completed	13162	89.3		
Total		14746	100.0		

CCXC File CCXC041 Q4_b: Total amount of time online taken up by socialising (e.g. IM, social networking)

					Cumulative
		Frequency	Percent	Valid Percent	Percent
Valid	1 None	53	.4	3.3	3.3
	2	79	.5	5.0	8.3
	3	90	.6	5.7	14.0
	4	100	.7	6.3	20.3
	5	135	.9	8.5	28.9
	6	135	.9	8.5	37.4
	7	190	1.3	12.0	49.4
	8	274	1.9	17.3	66.7
	9	316	2.1	19.9	86.6
	10 Almost All	212	1.4	13.4	100.0
	Total	1584	10.7	100.0	L.
Missing	-10 Not completed	13162	89.3		
Total		14746	100.0		

CCXC042 Q4_c: Total amount of time online taken up by leisure (e.g. playing games, watching video, listening to music)

					Cumulative
		Frequency	Percent	Valid Percent	Percent
Valid	1 None	153	1.0	9.7	9.7
	2	207	1.4	13.1	22.7
	3	155	1.1	9.8	32.5
	4	133	.9	8.4	40.9
	5	158	1.1	10.0	50.9
	6	152	1.0	9.6	60.5
	7	197	1.3	12.4	72.9
	8	200	1.4	12.6	85.5
	9	134	.9	8.5	94.0
	10 Almost All	95	.6	6.0	100.0
	Total	1584	10.7	100.0	
Missing	-10 Not completed	13162	89.3		
Total		14746	100.0		

CCXC File CCXC043 Q4_d: Total amount of time online taken up by e-commerce (e.g. shopping, banking)

		- Fragues av	Doroont	Valid Dargant	Cumulative
		Frequency	Percent	Valid Percent	Percent
Valid	1 None	365	2.5	23.0	23.0
	2	394	2.7	24.9	47.9
	3	228	1.5	14.4	62.3
	4	144	1.0	9.1	71.4
	5	154	1.0	9.7	81.1
	6	107	.7	6.8	87.9
	7	80	.5	5.1	92.9
	8	58	.4	3.7	96.6
	9	39	.3	2.5	99.1
	10 Almost All	15	.1	.9	100.0
	Total	1584	10.7	100.0	
Missing	-10 Not completed	13162	89.3		
Total		14746	100.0		

CCXC044 Q4_e: Total amount of time online taken up by other activity

					Cumulative
		Frequency	Percent	Valid Percent	Percent
Valid	1 None	1250	8.5	78.9	78.9
	2	79	.5	5.0	83.9
	3	48	.3	3.0	86.9
	4	46	.3	2.9	89.8
	5	41	.3	2.6	92.4
	6	26	.2	1.6	94.1
	7	27	.2	1.7	95.8
	8	26	.2	1.6	97.4
	9	25	.2	1.6	99.0
	10 Almost All	16	.1	1.0	100.0
	Total	1584	10.7	100.0	
Missing	-10 Not completed	13162	89.3		
Total		14746	100.0		

CCXC050 Q5: Details of other online activity

	Q3. Details of other offline at				Cumulative
		Frequency	Percent	Valid Percent	Percent
Valid	1 Blogging	12	.1	6.0	6.0
	2 Online television	5	.0	2.5	8.5
	3 Email	26	.2	13.0	21.5
	4 News	6	.0	3.0	24.5
	5 General browsing	48	.3	24.0	48.5
	6 Downloading (music/films, etc.)	6	.0	3.0	51.5
	7 Forums	16	.1	8.0	59.5
	8 Facebook	8	.1	4.0	63.5
	9 Games	5	.0	2.5	66.0
	10 Work/study	14	.1	7.0	73.0
	11 Sport	6	.0	3.0	76.0
	12 Job searching	6	.0	3.0	79.0
	13 Pornography	8	.1	4.0	83.0
	14 Online surveys	7	.0	3.5	86.5
	15 Website design/maintenance	6	.0	3.0	89.5
	16 Listening to/watching music	4	.0	2.0	91.5
	17 Promoting/researching music	6	.0	3.0	94.5
	18 Updating mobile phones	3	.0	1.5	96.0
	19 Shopping	3	.0	1.5	97.5
	20 Competitions	1	.0	.5	98.0
	21 Media creation/editing	3	.0	1.5	99.5
	22 Voice calls (e.g. Skype)	1	.0	.5	100.0
	Total	200	1.4	100.0	
Missing	-10 Not completed	13162	89.3		
	-1 NS/NA	1384	9.4		
	Total	14546	98.6		
Total		14746	100.0		

Editing: CCXC050 was coded from free text data.

CCXC100 Q6_a: Frequency of someone that YP has not met face to face asking for YP's phone number when using the Internet

					Cumulative
		Frequency	Percent	Valid Percent	Percent
Valid	1 Never	964	6.5	60.9	60.9
	2	336	2.3	21.2	82.2
	3	187	1.3	11.8	94.0
	4	69	.5	4.4	98.4
	5 Always	26	.2	1.6	100.0
	Total	1582	10.7	100.0	
Missing	-10 Not completed	13162	89.3		
	-1 NS/NA	2	.0		
	Total	13164	89.3		
Total		14746	100.0		

CCXC File
CCXC101 Q6_b: Frequency of someone that YP has not met face to face asking about
YP's interests or hobbies when using the Internet

					Cumulative
		Frequency	Percent	Valid Percent	Percent
Valid	1 Never	605	4.1	38.4	38.4
	2	414	2.8	26.3	64.7
	3	310	2.1	19.7	84.4
	4	188	1.3	11.9	96.3
	5 Always	58	.4	3.7	100.0
	Total	1575	10.7	100.0	
Missing	-10 Not completed	13162	89.3		
	-1 NS/NA	9	.1		
	Total	13171	89.3		
Total		14746	100.0		

CCXC102 Q6_c: Frequency of someone that YP has not met face to face asking YP to tell them their age and date of birth when using the Internet

					Cumulative
		Frequency	Percent	Valid Percent	Percent
Valid	1 Never	898	6.1	57.0	57.0
	2	338	2.3	21.5	78.5
	3	190	1.3	12.1	90.5
	4	100	.7	6.3	96.9
	5 Always	49	.3	3.1	100.0
	Total	1575	10.7	100.0	
Missing	-10 Not completed	13162	89.3		
	-1 NS/NA	9	.1		
	Total	13171	89.3		
Total		14746	100.0		

CCXC103 Q6_d: Frequency of someone that YP has not met face to face asking YP for their personal email when using the Internet

					Cumulative
		Frequency	Percent	Valid Percent	Percent
Valid	1 Never	848	5.8	53.6	53.6
	2	380	2.6	24.0	77.7
	3	205	1.4	13.0	90.6
	4	107	.7	6.8	97.4
	5 Always	41	.3	2.6	100.0
	Total	1581	10.7	100.0	
Missing	-10 Not completed	13162	89.3		
	-1 NS/NA	3	.0		
	Total	13165	89.3		
Total		14746	100.0		

CCXC File CCXC104 Q6_e: Frequency of someone that YP has not met face to face asking for YP's full name when using the Internet

					Cumulative
		Frequency	Percent	Valid Percent	Percent
Valid	1 Never	1096	7.4	69.6	69.6
	2	273	1.9	17.3	87.0
	3	124	.8	7.9	94.9
	4	56	.4	3.6	98.4
	5 Always	25	.2	1.6	100.0
	Total	1574	10.7	100.0	
Missing	-10 Not completed	13162	89.3		
	-1 NS/NA	10	.1		
	Total	13172	89.3		
Total		14746	100.0		

CCXC105 Q6_f: Frequency of someone that YP has not met face to face asking YP to give them the name of their school/college/workplace when using the Internet

					Cumulative
		Frequency	Percent	Valid Percent	Percent
Valid	1 Never	1170	7.9	74.3	74.3
	2	260	1.8	16.5	90.8
	3	101	.7	6.4	97.2
	4	33	.2	2.1	99.3
	5 Always	11	.1	.7	100.0
	Total	1575	10.7	100.0	
Missing	-10 Not completed	13162	89.3		
	-1 NS/NA	9	.1		
	Total	13171	89.3		
Total		14746	100.0		

CCXC106 Q6_g: Frequency of someone that YP has not met face to face asking YP for their photograph when using the Internet

					Cumulative
		Frequency	Percent	Valid Percent	Percent
Valid	1 Never	990	6.7	62.9	62.9
	2	290	2.0	18.4	81.3
	3	159	1.1	10.1	91.4
	4	98	.7	6.2	97.6
	5 Always	37	.3	2.4	100.0
	Total	1574	10.7	100.0	
Missing	-10 Not completed	13162	89.3		
	-1 NS/NA	10	.1		
	Total	13172	89.3		
Total		14746	100.0		

CCXC File CCXC107 Q6_h: Frequency of someone that YP has not met face to face asking YP for

their parents' names when using the Internet

-					Cumulative
		Frequency	Percent	Valid Percent	Percent
Valid	1 Never	1509	10.2	95.9	95.9
	2	48	.3	3.1	99.0
	3	10	.1	.6	99.6
	4	5	.0	.3	99.9
	5 Always	1	.0	.1	100.0
	Total	1573	10.7	100.0	
Missing	-10 Not completed	13162	89.3		
	-1 NS/NA	11	.1		
	Total	13173	89.3		
Total		14746	100.0		

CCXC108 Q6_i: Frequency of YP visiting chat rooms that are not moderated when using the Internet

-					Cumulative
		Frequency	Percent	Valid Percent	Percent
Valid	1 Never	1158	7.9	73.3	73.3
	2	226	1.5	14.3	87.6
	3	122	.8	7.7	95.3
	4	46	.3	2.9	98.2
	5 Always	28	.2	1.8	100.0
	Total	1580	10.7	100.0	
Missing	-10 Not completed	13162	89.3		
	-1 NS/NA	4	.0		
	Total	13166	89.3		
Total		14746	100.0		

CCXC109 Q6_j: Frequency of YP being bullied over the Internet

		Frequency	Percent	Valid Percent	Cumulative Percent
\/alial	4 Naver				
Valid	1 Never	1352	9.2	85.7	85.7
	2	140	.9	8.9	94.6
	3	67	.5	4.2	98.8
	4	15	.1	1.0	99.7
	5 Always	4	.0	.3	100.0
	Total	1578	10.7	100.0	
Missing	-10 Not completed	13162	89.3		
	-1 NS/NA	6	.0		
	Total	13168	89.3		
Total		14746	100.0		

CCXC File
CCXC110 Q6_k: Frequency of YP receiving unwanted sexual comments over the Internet

					Cumulative
		Frequency	Percent	Valid Percent	Percent
Valid	1 Never	1112	7.5	70.4	70.4
	2	264	1.8	16.7	87.1
	3	118	.8	7.5	94.6
	4	63	.4	4.0	98.6
	5 Always	22	.1	1.4	100.0
	Total	1579	10.7	100.0	
Missing	-10 Not completed	13162	89.3		
	-1 NS/NA	5	.0		
	Total	13167	89.3		
Total		14746	100.0		

CCXC111 Q6_I: Frequency of YP coming across pornography on the Internet

		Frequency	Percent	Valid Percent	Cumulative Percent
Valid	1 Never	610	4.1	38.7	38.7
	2	452	3.1	28.7	67.4
	3	300	2.0	19.0	86.4
	4	140	.9	8.9	95.3
	5 Always	74	.5	4.7	100.0
	Total	1576	10.7	100.0	
Missing	-10 Not completed	13162	89.3		
	-1 NS/NA	8	.1		
	Total	13170	89.3		
Total		14746	100.0		

CCXC112 Q6_m: Frequency of YP being sent unsolicited (not asked for) sexual material over the Internet

					Cumulative
		Frequency	Percent	Valid Percent	Percent
Valid	1 Never	1169	7.9	74.0	74.0
	2	248	1.7	15.7	89.7
	3	98	.7	6.2	95.9
	4	52	.4	3.3	99.2
	5 Always	12	.1	.8	100.0
	Total	1579	10.7	100.0	
Missing	-10 Not completed	13162	89.3		
	-1 NS/NA	5	.0		
	Total	13167	89.3		
Total		14746	100.0		

 $$\sf CCXC\ File\ CCXC113\ Q6_n:\ Frequency\ of\ YP\ coming\ across\ violent\ or\ gruesome\ material\ on\ the\ Internet\ }$

-					Cumulative
		Frequency	Percent	Valid Percent	Percent
Valid	1 Never	854	5.8	54.2	54.2
	2	423	2.9	26.8	81.0
	3	216	1.5	13.7	94.7
	4	66	.4	4.2	98.9
	5 Always	18	.1	1.1	100.0
	Total	1577	10.7	100.0	
Missing	-10 Not completed	13162	89.3		
	-1 NS/NA	7	.0		
	Total	13169	89.3		
Total		14746	100.0		

CCXC114 Q6_o: Frequency of YP coming across racist or hateful material on the Internet

					Cumulative
		Frequency	Percent	Valid Percent	Percent
Valid	1 Never	803	5.4	51.0	51.0
	2	471	3.2	29.9	80.8
	3	201	1.4	12.8	93.6
	4	75	.5	4.8	98.4
	5 Always	26	.2	1.6	100.0
	Total	1576	10.7	100.0	
Missing	-10 Not completed	13162	89.3		
	-1 NS/NA	8	.1		
	Total	13170	89.3		
Total		14746	100.0		

CCXC115 Q6_p: Frequency of YP meeting someone face to face that they first met on the Internet

		Frequency	Percent	Valid Percent	Cumulative Percent
Valid	1 Never	1127	7.6	71.5	71.5
	2	232	1.6	14.7	86.2
	3	134	.9	8.5	94.7
	4	58	.4	3.7	98.4
	5 Always	25	.2	1.6	100.0
	Total	1576	10.7	100.0	
Missing	-10 Not completed	13162	89.3		
	-1 NS/NA	8	.1		
	Total	13170	89.3		
Total		14746	100.0		

CCXC File CCXC116 Q6_q: Frequency of YP getting junk e-mail or unwanted email when using the Internet

		Frequency	Percent	Valid Percent	Cumulative Percent
Valid	1 Never	99	.7	6.3	6.3
	2	191	1.3	12.2	18.5
	3	340	2.3	21.7	40.2
	4	388	2.6	24.8	65.0
	5 Always	549	3.7	35.0	100.0
	Total	1567	10.6	100.0	
Missing	-10 Not completed	13162	89.3		
	-1 NS/NA	17	.1		
	Total	13179	89.4		
Total		14746	100.0		

CCXC117 Q6_r: Frequency of YP having personal information they disclosed misused by another person when using the Internet

					Cumulative
		Frequency	Percent	Valid Percent	Percent
Valid	1 Never	1368	9.3	86.7	86.7
	2	144	1.0	9.1	95.9
	3	44	.3	2.8	98.7
	4	12	.1	.8	99.4
	5 Always	9	.1	.6	100.0
	Total	1577	10.7	100.0	
Missing	-10 Not completed	13162	89.3		
	-1 NS/NA	7	.0		
	Total	13169	89.3		
Total		14746	100.0		

CCXC160 Q7: YP uses instant messaging and/or blogs and/or message boards

					Cumulative
		Frequency	Percent	Valid Percent	Percent
Valid	1 Yes	1242	8.4	78.4	78.4
	2 No	342	2.3	21.6	100.0
	Total	1584	10.7	100.0	
Missing	-10 Not completed	13162	89.3		
Total		14746	100.0		

CCXC170 Q8_a: When YP uses instant messaging, blogs or message boards and meets someone with common interests YP asks them to continue the discussion in a private window

		Frequency	Percent	Valid Percent	Cumulative Percent
Valid	1 Never	922	6.3	64.7	64.7
	2	245	1.7	17.2	81.8
	3	160	1.1	11.2	93.1
	4	67	.5	4.7	97.8
	5 Always	32	.2	2.2	100.0
	Total	1426	9.7	100.0	
Missing	-10 Not completed	13162	89.3		
	-1 NS/NA	158	1.1		
	Total	13320	90.3		
Total		14746	100.0		

CCXC171 Q8_b: When using instant messaging, blogs or message boards YP blocks messages from people they do not want to hear from

					Cumulative
		Frequency	Percent	Valid Percent	Percent
Valid	1 Never	244	1.7	17.3	17.3
	2	213	1.4	15.1	32.4
	3	294	2.0	20.8	53.2
	4	257	1.7	18.2	71.4
	5 Always	403	2.7	28.6	100.0
	Total	1411	9.6	100.0	
Missing	-10 Not completed	13162	89.3		
	-1 NS/NA	173	1.2		
	Total	13335	90.4		
Total		14746	100.0		

CCXC172 Q8_c: When using instant messaging, blogs or message boards YP, when first meeting someone new, focuses the discussion on neutral topics instead of talking about their personal life

		Frequency	Percent	Valid Percent	Cumulative Percent
		. ,			
Valid	1 Never	294	2.0	21.0	21.0
	2	179	1.2	12.8	33.9
	3	348	2.4	24.9	58.8
	4	316	2.1	22.6	81.4
	5 Always	260	1.8	18.6	100.0
	Total	1397	9.5	100.0	
Missing	-10 Not completed	13162	89.3		
	-1 NS/NA	187	1.3		
	Total	13349	90.5		
Total		14746	100.0		

 $\,$ CCXC File CCXC173 Q8_d: When using instant messaging, blogs or message boards YP hides their identity

-					Cumulative
		Frequency	Percent	Valid Percent	Percent
Valid	1 Never	357	2.4	25.7	25.7
	2	298	2.0	21.5	47.2
	3	298	2.0	21.5	68.6
	4	200	1.4	14.4	83.0
	5 Always	236	1.6	17.0	100.0
	Total	1389	9.4	100.0	
Missing	-10 Not completed	13162	89.3		
	-1 NS/NA	195	1.3		
	Total	13357	90.6		
Total		14746	100.0		

CCXC174 Q8_e: When using instant messaging, blogs or message boards YP avoids posting photos or videos of themselves that can be viewed by anyone

					Cumulative
		Frequency	Percent	Valid Percent	Percent
Valid	1 Never	306	2.1	22.0	22.0
	2	267	1.8	19.2	41.2
	3	248	1.7	17.8	59.1
	4	233	1.6	16.8	75.8
	5 Always	336	2.3	24.2	100.0
	Total	1390	9.4	100.0	
Missing	-10 Not completed	13162	89.3		
	-1 NS/NA	194	1.3		
	Total	13356	90.6		
Total		14746	100.0		

CCXC175 Q8_f: When using instant messaging, blogs or message boards YP participates in forums that they know are not moderated

					Cumulative
		Frequency	Percent	Valid Percent	Percent
Valid	1 Never	902	6.1	64.8	64.8
	2	205	1.4	14.7	79.5
	3	177	1.2	12.7	92.2
	4	71	.5	5.1	97.3
	5 Always	37	.3	2.7	100.0
	Total	1392	9.4	100.0	
Missing	-10 Not completed	13162	89.3		
	-1 NS/NA	192	1.3		
	Total	13354	90.6		
Total		14746	100.0		

CCXC180 Q9: YP uses email

		Frequency	Percent	Valid Percent	Cumulative Percent
Valid	1 Yes	1536	10.4	97.0	97.0
	2 No	48	.3	3.0	100.0
	Total	1584	10.7	100.0	
Missing	-10 Not completed	13162	89.3		
Total		14746	100.0		

CCXC190 Q10_a: When using email and sending out news and updates of their life, YP usually sends their friends individual emails instead of copying all of them into a single email

		Frequency	Percent	Valid Percent	Cumulative Percent
					r ercent
Valid	1 Never	582	3.9	37.9	37.9
	2	201	1.4	13.1	51.0
	3	292	2.0	19.0	70.0
	4	169	1.1	11.0	81.0
	5 Always	292	2.0	19.0	100.0
	Total	1536	10.4	100.0	
Missing	-10 Not completed	13162	89.3		
	-1 NS/NA	48	.3		
	Total	13210	89.6		
Total		14746	100.0		

CCXC191 Q10_b: When using email YP usually deletes emails so no-one can read them

		Frequency	Percent	Valid Percent	Cumulative Percent
		rrequericy	rercent	Vallu i ercent	reicent
Valid	1 Never	627	4.3	40.7	40.7
	2	313	2.1	20.3	61.0
	3	295	2.0	19.2	80.2
	4	148	1.0	9.6	89.8
	5 Always	157	1.1	10.2	100.0
	Total	1540	10.4	100.0	
Missing	-10 Not completed	13162	89.3		
	-1 NS/NA	44	.3		
	Total	13206	89.6		
Total		14746	100.0		

CCXC200 Q11: YP uses social networking

					Cumulative
		Frequency	Percent	Valid Percent	Percent
Valid	1 Yes	1493	10.1	94.3	94.3
	2 No	91	.6	5.7	100.0
	Total	1584	10.7	100.0	
Missing	-10 Not completed	13162	89.3		
Total		14746	100.0		

CCXC File
CCXC210 Q12_a: When using social networking YP usually anonymizes their online social networking profile so that other people cannot easily track them

-					Cumulative
		Frequency	Percent	Valid Percent	Percent
Valid	1 Never	868	5.9	57.3	57.3
	2	320	2.2	21.1	78.5
	3	173	1.2	11.4	89.9
	4	77	.5	5.1	95.0
	5 Always	76	.5	5.0	100.0
	Total	1514	10.3	100.0	
Missing	-10 Not completed	13162	89.3		
	-1 NS/NA	70	.5		
	Total	13232	89.7		
Total		14746	100.0		

CCXC211 Q12_b: When using social networking YP usually changes their profile settings to be more private so that only people who are in their friends list can see their profile

					Cumulative
		Frequency	Percent	Valid Percent	Percent
Valid	1 Never	179	1.2	11.8	11.8
	2	138	.9	9.1	20.9
	3	177	1.2	11.7	32.5
	4	287	1.9	18.9	51.4
	5 Always	738	5.0	48.6	100.0
	Total	1519	10.3	100.0	
Missing	-10 Not completed	13162	89.3		
	-1 NS/NA	65	.4		
	Total	13227	89.7		
Total		14746	100.0		

CCXC212 Q12_c: When using social networking YP usually changes their profile settings to be more private so that only people who are in their friends list can list can post comments and stuff in their profile

		Frequency	Percent	Valid Percent	Cumulative Percent
		riequency	reiteili	valiu Fercent	reiceiii
Valid	1 Never	183	1.2	12.1	12.1
	2	148	1.0	9.8	21.8
	3	179	1.2	11.8	33.6
	4	289	2.0	19.1	52.7
	5 Always	718	4.9	47.3	100.0
	Total	1517	10.3	100.0	
Missing	-10 Not completed	13162	89.3		
	-1 NS/NA	67	.5		
	Total	13229	89.7		
Total		14746	100.0		

CCXC File CCXC220 Q13: YP browses and/or registers on commercial web sites

					Cumulative
		Frequency	Percent	Valid Percent	Percent
Valid	1 Yes	978	6.6	61.7	61.7
	2 No	606	4.1	38.3	100.0
	Total	1584	10.7	100.0	
Missing	-10 Not completed	13162	89.3		
Total		14746	100.0		

CCXC230 Q14_a: When using a commercial web site YP usually registers their information only when the website has a privacy policy

					Cumulative
		Frequency	Percent	Valid Percent	Percent
Valid	1 Never	244	1.7	20.5	20.5
	2	102	.7	8.6	29.1
	3	197	1.3	16.5	45.6
	4	243	1.6	20.4	66.0
	5 Always	405	2.7	34.0	100.0
	Total	1191	8.1	100.0	
Missing	-10 Not completed	13162	89.3		
	-1 NS/NA	393	2.7		
	Total	13555	91.9		
Total		14746	100.0		

CCXC231 Q14_b: When using a commercial web site YP usually reads the website's privacy policy before registering their information

-					Cumulative
		Frequency	Percent	Valid Percent	Percent
Valid	1 Never	525	3.6	44.0	44.0
	2	235	1.6	19.7	63.8
	3	190	1.3	15.9	79.7
	4	127	.9	10.7	90.4
	5 Always	115	.8	9.6	100.0
	Total	1192	8.1	100.0	
Missing	-10 Not completed	13162	89.3		
	-1 NS/NA	392	2.7		
	Total	13554	91.9		
Total		14746	100.0		

CCXC File CCXC232 Q14_c: When using a commercial web site YP usually enters incomplete information when asked to provide personal information

					Cumulative
		Frequency	Percent	Valid Percent	Percent
Valid	1 Never	296	2.0	24.9	24.9
	2	195	1.3	16.4	41.4
	3	307	2.1	25.9	67.2
	4	260	1.8	21.9	89.1
	5 Always	129	.9	10.9	100.0
	Total	1187	8.0	100.0	
Missing	-10 Not completed	13162	89.3		
	-1 NS/NA	397	2.7		
	Total	13559	92.0		
Total		14746	100.0		

 ${\tt CCXC233~Q14_d:}\ When\ using\ a\ commercial\ web\ site\ YP\ usually\ enters\ false\ information\ when\ asked\ to\ provide\ personal\ information$

		Fraguanay	Percent	Valid Percent	Cumulative Percent
		Frequency	reiceni	valid Percent	Percent
Valid	1 Never	474	3.2	39.9	39.9
	2	278	1.9	23.4	63.3
	3	251	1.7	21.1	84.4
	4	131	.9	11.0	95.5
	5 Always	54	.4	4.5	100.0
	Total	1188	8.1	100.0	
Missing	-10 Not completed	13162	89.3		
	-1 NS/NA	396	2.7		
	Total	13558	91.9		
Total		14746	100.0		

CCXC234 Q14_e: When using a commercial web site YP usually watches for ways to control what people send them online (such as a check boxes that allow opting-in or opting-out of offers)

		Frequency	Percent	Valid Percent	Cumulative Percent
Valid	1 Never	213	1.4	17.9	17.9
	2	61	.4	5.1	23.0
	3	99	.7	8.3	31.3
	4	214	1.5	18.0	49.3
	5 Always	603	4.1	50.7	100.0
	Total	1190	8.1	100.0	
Missing	-10 Not completed	13162	89.3		
	-1 NS/NA	394	2.7		
	Total	13556	91.9		
Total		14746	100.0		

CCXC File CCXC240 Q15_a: When using a computer YP usually minimises a browser window when someone comes into the room

					Cumulative
		Frequency	Percent	Valid Percent	Percent
Valid	1 Never	342	2.3	21.6	21.6
	2	455	3.1	28.8	50.4
	3	422	2.9	26.7	77.1
	4	239	1.6	15.1	92.2
	5 Always	124	.8	7.8	100.0
	Total	1582	10.7	100.0	
Missing	-10 Not completed	13162	89.3		
	-1 NS/NA	2	.0		
	Total	13164	89.3		
Total		14746	100.0		

CCXC241 Q15_b: When using a computer YP usually hides or mislabels files to keep them private

					Cumulative
		Frequency	Percent	Valid Percent	Percent
Valid	1 Never	868	5.9	54.9	54.9
	2	324	2.2	20.5	75.4
	3	204	1.4	12.9	88.4
	4	123	.8	7.8	96.1
	5 Always	61	.4	3.9	100.0
	Total	1580	10.7	100.0	
Missing	-10 Not completed	13162	89.3		
	-1 NS/NA	4	.0		
	Total	13166	89.3		
Total		14746	100.0		

CCXC242 Q15_c: When using a computer YP usually checks their computer for spyware

=					Cumulative
		Frequency	Percent	Valid Percent	Percent
Valid	1 Never	393	2.7	25.0	25.0
	2	208	1.4	13.2	38.2
	3	281	1.9	17.9	56.1
	4	328	2.2	20.9	76.9
	5 Always	363	2.5	23.1	100.0
	Total	1573	10.7	100.0	
Missing	-10 Not completed	13162	89.3		
	-1 NS/NA	11	.1		
	Total	13173	89.3		
Total		14746	100.0		

CCXC File CCXC243 Q15_d: When using a computer YP usually deletes the history file that shows the websites they have visited

					Cumulative
		Frequency	Percent	Valid Percent	Percent
Valid	1 Never	496	3.4	31.4	31.4
	2	349	2.4	22.1	53.5
	3	324	2.2	20.5	74.0
	4	214	1.5	13.6	87.6
	5 Always	196	1.3	12.4	100.0
	Total	1579	10.7	100.0	
Missing	-10 Not completed	13162	89.3		
	-1 NS/NA	5	.0		
	Total	13167	89.3		
Total		14746	100.0		

CCXC244 Q15_e: When using a computer YP usually deletes unwanted cookies from their computer

					Cumulative
		Frequency	Percent	Valid Percent	Percent
Valid	1 Never	442	3.0	28.1	28.1
	2	248	1.7	15.8	43.9
	3	288	2.0	18.3	62.2
	4	256	1.7	16.3	78.5
	5 Always	338	2.3	21.5	100.0
	Total	1572	10.7	100.0	
Missing	-10 Not completed	13162	89.3		
	-1 NS/NA	12	.1		
	Total	13174	89.3		
Total		14746	100.0		

CCXC245 Q15_f: When using a computer YP usually uses a pop-up window blocker

					Cumulative
		Frequency	Percent	Valid Percent	Percent
Valid	1 Never	215	1.5	13.6	13.6
	2	102	.7	6.5	20.1
	3	180	1.2	11.4	31.5
	4	267	1.8	16.9	48.4
	5 Always	814	5.5	51.6	100.0
	Total	1578	10.7	100.0	
Missing	-10 Not completed	13162	89.3		
	-1 NS/NA	6	.0		
	Total	13168	89.3		
Total		14746	100.0		

CCXC File CCXC250 Q16_a: Amount in general YP concerned about their privacy when using the Internet

		_	_		Cumulative
		Frequency	Percent	Valid Percent	Percent
Valid	1 Never	98	.7	6.2	6.2
	2	313	2.1	19.8	26.0
	3	490	3.3	31.0	57.0
	4	428	2.9	27.1	84.0
	5 Always	253	1.7	16.0	100.0
	Total	1582	10.7	100.0	
Missing	-10 Not completed	13162	89.3		
	-1 NS/NA	2	.0		
	Total	13164	89.3		
Total		14746	100.0		

CCXC300 Q17: YP has a social networking profile

		Frequency	Percent	Valid Percent	Cumulative Percent
Valid	1 Yes	1514	10.3	95.6	95.6
	2 No	70	.5	4.4	100.0
	Total	1584	10.7	100.0	
Missing	-10 Not completed	13162	89.3		
Total		14746	100.0		

CCXC301 Q17_a_1: YP uses Bebo social networking site

		Frequency	Percent	Valid Percent	Cumulative Percent
Valid	1 Yes	447	3.0	100.0	100.0
Missing	-10 Not completed	13162	89.3		
	-1 NS/NA	1137	7.7		
	Total	14299	97.0		
Total		14746	100.0		

CCXC302 Q17_a_2: YP uses Myspace social networking site

		Frequency	Percent	Valid Percent	Cumulative Percent
Valid	1 Yes	367	2.5	100.0	100.0
Missing	-10 Not completed	13162	89.3		
	-1 NS/NA	1217	8.3		
	Total	14379	97.5		
Total		14746	100.0		

CCXC303 Q17_a_3: YP uses Facebook social networking site

-					Cumulative
		Frequency	Percent	Valid Percent	Percent
Valid	1 Yes	1501	10.2	100.0	100.0
Missing	-10 Not completed	13162	89.3		
	-1 NS/NA	83	.6		
	Total	13245	89.8		
Total		14746	100.0		

CCXC304 Q17_a_4: YP uses Orkut social networking site

		Frequency	Percent	Valid Percent	Cumulative Percent
Valid	1 Yes	1	.0	100.0	100.0
Missing	-10 Not completed	13162	89.3		
	-1 NS/NA	1583	10.7		
	Total	14745	100.0		
Total		14746	100.0		

CCXC305 Q17_a_5: YP uses LiveJournal social networking site

					Cumulative
		Frequency	Percent	Valid Percent	Percent
Valid	1 Yes	24	.2	100.0	100.0
Missing	-10 Not completed	13162	89.3		
	-1 NS/NA	1560	10.6		
	Total	14722	99.8		
Total		14746	100.0		

CCXC306 Q17_a_6: YP uses Friendster social networking site

-		Frequency	Percent	Valid Percent	Cumulative Percent
) (P)	- 4 3 7				
Valid	1 Yes	6	.0	100.0	100.0
Missing	-10 Not completed	13162	89.3		
	-1 NS/NA	1578	10.7		
	Total	14740	100.0		
Total		14746	100.0		

CCXC307 Q17_a_7: YP uses Plaxo social networking site

		Frequency	Percent	Valid Percent	Cumulative Percent
Valid Missing	1 Yes -10 Not completed	2 13162	.0 89.3	100.0	100.0
Wilsoning	-1 NS/NA	15102	10.7		
	Total	14744	100.0		
Total		14746	100.0		

CCXC308 Q17_a_8: YP uses Twitter social networking site

		Frequency	Percent	Valid Percent	Cumulative Percent
Valid	1 Yes	308	2.1	100.0	100.0
Missing	-10 Not completed	13162	89.3		
	-1 NS/NA	1276	8.7		
	Total	14438	97.9		
Total		14746	100.0		

CCXC309 Q17_a_9: YP uses other social networking site

					Cumulative
		Frequency	Percent	Valid Percent	Percent
Valid	1 Yes	87	.6	100.0	100.0
Missing	-10 Not completed	13162	89.3		
	-1 NS/NA	1497	10.2		
	Total	14659	99.4		
Total		14746	100.0		

CCXC310 Q17_a_Other: Name of other social networking site that YP uses

	Q17_a_Other. Name of other				Cumulative
		Frequency	Percent	Valid Percent	Percent
Valid	1 Ameba	1	.0	1.1	1.1
	2 Blogger	3	.0	3.4	4.6
	3 Buzznet	1	.0	1.1	5.7
	4 Camfuze	1	.0	1.1	6.9
	5 DeviantArt	4	.0	4.6	11.5
	6 Faceparty	2	.0	2.3	13.8
	7 Flickr	1	.0	1.1	14.9
	8 Formspring	4	.0	4.6	19.5
	9 Gaiaonline	2	.0	2.3	21.8
	10 Gamernook	1	.0	1.1	23.0
	11 Grumpoid	1	.0	1.1	24.1
	12 Tumblr	12	.1	13.8	37.9
	13 UK Keratoconus Self Help and Support Group	1	.0	1.1	39.1
	14 MSN Messenger	9	.1	10.3	49.4
	15 Myyearbook	2	.0	2.3	51.7
	16 Netlog	7	.0	8.0	59.8
	17 Piczo	1	.0	1.1	60.9
	18 Polyvore	1	.0	1.1	62.1
	19 RuneScape	1	.0	1.1	63.2
	20 Skype	2	.0	2.3	65.5
	21 Steam	3	.0	3.4	69.0
	22 Stickam	1	.0	1.1	70.1
	23 Tagged	16	.1	18.4	88.5
	24 Tuenti	2	.0	2.3	90.8
	25 vkontakte.ru	1	.0	1.1	92.0
	26 VampireFreaks	1	.0	1.1	93.1
	27 You Go Further	1	.0	1.1	94.3
	28 Youtube	4	.0	4.6	98.9
	29 Zwinky	1	.0	1.1	100.0
	Total	87	.6	100.0	
Missing	-10 Not completed	13162	89.3		
	-1 NS/NA	1497	10.2		
	Total	14659	99.4		
Total		14746	100.0		

Editing: CCXC310 was coded from free text data.

CCXC311 Q17_b: Main social networking site that YP uses

					Cumulative
		Frequency	Percent	Valid Percent	Percent
Valid	1 Bebo	3	.0	.2	.2
	2 Myspace	7	.0	.5	.7
	3 Facebook	1480	10.0	97.8	98.4
	5 LiveJournal	1	.0	.1	98.5
	8 Twitter	12	.1	.8	99.3
	9 Other	11	.1	.7	100.0
	Total	1514	10.3	100.0	
Missing	-10 Not completed	13162	89.3		
	-1 NS/NA	70	.5		
	Total	13232	89.7		
Total		14746	100.0		

CCXC312 Q17_b_Other: Name of main social networking site that YP uses if other

		Frequency	Percent	Valid Percent	Cumulative Percent
Valid	1 Blogger	1	.0	9.1	9.1
	2 DeviantArt	2	.0	18.2	27.3
	3 MSN Messenger	3	.0	27.3	54.5
	4 Steam	1	.0	9.1	63.6
	5 Tuenti	1	.0	9.1	72.7
	6 Tumblr	1	.0	9.1	81.8
	7 Livejournal	1	.0	9.1	90.9
	9 Youtube	1	.0	9.1	100.0
	Total	11	.1	100.0	
Missing	-10 Not completed	13162	89.3		
	-1 NS/NA	1573	10.7		
	Total	14735	99.9		
Total		14746	100.0		

Editing: CCXC312 was coded from free text data.

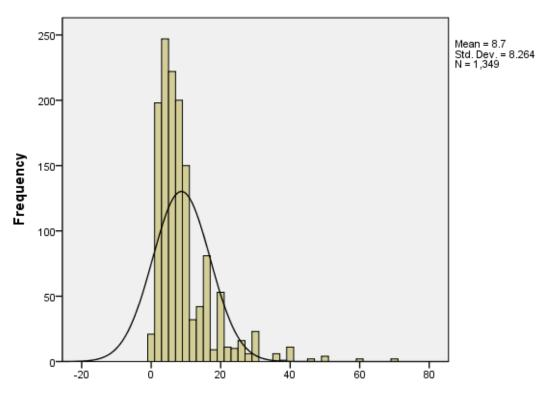
CCXC313 Q17_c: Length of time YP has used their main social networking site

		Frequency	Percent	Valid Percent	Cumulative Percent
Valid	1 Under two months	11	.1	.7	.7
	2 Between two months and six months	41	.3	2.7	3.4
	3 Between six months and a year	157	1.1	10.4	13.8
	4 More than one year, but less than two	539	3.7	35.6	49.4
	5 For more than two years	766	5.2	50.6	100.0
	Total	1514	10.3	100.0	
Missing	-10 Not completed	13162	89.3		
	-1 NS/NA	70	.5		
	Total	13232	89.7		
Total		14746	100.0		

CCXC314 Q17_d: Frequency of YP visiting their main social networking profile(s)

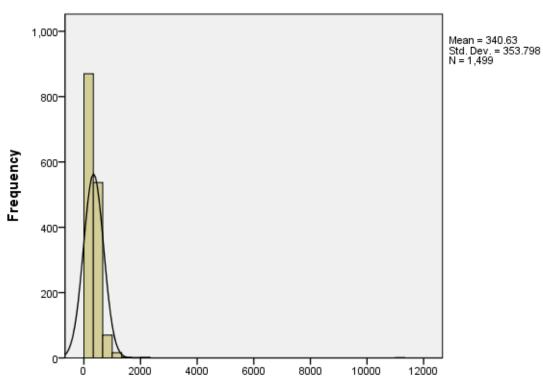
		Frequency	Percent	Valid Percent	Cumulative Percent
Valid	1 More than once a day	569	3.9	37.6	37.6
	2 Daily	526	3.6	34.7	72.3
	3 Several times a week	310	2.1	20.5	92.8
	4 Once a week	52	.4	3.4	96.2
	5 Less than weekly, but more than once a month	33	.2	2.2	98.4
	6 Once a month	22	.1	1.5	99.9
	7 Not applicable	2	.0	.1	100.0
	Total	1514	10.3	100.0	
Missing	-10 Not completed	13162	89.3		
	-1 NS/NA	70	.5		
	Total	13232	89.7		
Total		14746	100.0		

CCXC315



Q17_E_RCD: Length of time per week YP spends on their main social networking site: hours

CCXC316



Q17_F_RCD: Number of friends YP has linked on their main social networking profile

n.b. CCXC317 to CCXC339 result from single tick boxes (see page 6 of the online questionnaire in the appendix). Therefore they are either marked 'yes' or left blank – there is no separate option for a negative response.

CCXC317 Q17_g_1: YP thinks friends are currently viewing their main social networking profile

-					Cumulative
		Frequency	Percent	Valid Percent	Percent
Valid	1 Yes	1491	10.1	100.0	100.0
Missing	-10 Not completed	13162	89.3		
	-1 NS/NA	93	.6		
	Total	13255	89.9		
Total		14746	100.0		

CCXC318 Q17_g_2: YP thinks people in their classes are currently viewing their main social networking profile

-					Cumulative
		Frequency	Percent	Valid Percent	Percent
Valid	1 Yes	1219	8.3	100.0	100.0
Missing	-10 Not completed	13162	89.3		
	-1 NS/NA	365	2.5		
	Total	13527	91.7		
Total		14746	100.0		

CCXC319 Q17_g_3: YP thinks someone they met at a party is currently viewing their main social networking profile

-					Cumulative
		Frequency	Percent	Valid Percent	Percent
Valid	1 Yes	639	4.3	100.0	100.0
Missing	-10 Not completed	13162	89.3		
	-1 NS/NA	945	6.4		
	Total	14107	95.7		
Total		14746	100.0		

CCXC320 Q17_g_4: YP thinks family are currently viewing their main social networking profile

		Frequency	Percent	Valid Percent	Cumulative Percent
Valid	1 Yes	1089	7.4	100.0	100.0
Missing	-10 Not completed	13162	89.3		
	-1 NS/NA	495	3.4		
	Total	13657	92.6		
Total		14746	100.0		

CCXC321 Q17_g_5: YP thinks teachers or professors are currently viewing their main social networking profile

-					Cumulative
		Frequency	Percent	Valid Percent	Percent
Valid	1 Yes	166	1.1	100.0	100.0
Missing	-10 Not completed	13162	89.3		
	-1 NS/NA	1418	9.6		
	Total	14580	98.9		
Total		14746	100.0		

CCXC322 Q17_g_6: YP thinks school or college administration are currently viewing their main social networking profile

		Frequency	Percent	Valid Percent	Cumulative Percent
Valid	1 Yes	64	.4	100.0	100.0
Missing	-10 Not completed	13162	89.3		
	-1 NS/NA	1520	10.3		
	Total	14682	99.6		
Total		14746	100.0		

CCXC File

CCXC323 Q17_g_7: YP thinks employers are currently viewing their main social networking profile

					Cumulative
		Frequency	Percent	Valid Percent	Percent
Valid	1 Yes	167	1.1	100.0	100.0
Missing	-10 Not completed	13162	89.3		
	-1 NS/NA	1417	9.6		
	Total	14579	98.9		
Total		14746	100.0		

CCXC324 Q17 $_g$ _8: YP thinks law enforcement are currently viewing their main social networking profile

		Frequency	Percent	Valid Percent	Cumulative Percent
Valid	1 Yes	34	.2	100.0	100.0
Missing	-10 Not completed	13162	89.3		
	-1 NS/NA	1550	10.5		
	Total	14712	99.8		
Total		14746	100.0		

CCXC325 Q17 $_$ g $_$ 9: YP thinks government are currently viewing their main social networking profile

-					Cumulative
		Frequency	Percent	Valid Percent	Percent
Valid	1 Yes	48	.3	100.0	100.0
Missing	-10 Not completed	13162	89.3		
	-1 NS/NA	1536	10.4		
	Total	14698	99.7		
Total		14746	100.0		

CCXC326 Q17_g_10: YP thinks their boyfriend or girlfriend are currently viewing their main social networking profile

-					Cumulative
		Frequency	Percent	Valid Percent	Percent
Valid	1 Yes	726	4.9	100.0	100.0
Missing	-10 Not completed	13162	89.3		
	-1 NS/NA	858	5.8		
	Total	14020	95.1		
Total		14746	100.0		

CCXC327 Q17_g_11: YP thinks total strangers are currently viewing their main social networking profile

-					Cumulative
		Frequency	Percent	Valid Percent	Percent
Valid	1 Yes	282	1.9	100.0	100.0
Missing	-10 Not completed	13162	89.3		
	-1 NS/NA	1302	8.8		
	Total	14464	98.1		
Total		14746	100.0		

CCXC328 Q17_g_12: YP thinks other people are currently viewing their main social networking profile

		Frequency	Percent
Missing	-10 Not completed	13162	89.3
	-1 NS/NA	1584	10.7
	Total	14746	100.0

CCXC329 Q17_h_1: YP thinks friends will be viewing their main social networking profile in the future

		Frequency	Percent	Valid Percent	Cumulative Percent
Valid Missing	1 Yes -10 Not completed	1473 13162	10.0 89.3	100.0	100.0
	-1 NS/NA	111	.8		
	Total	13273	90.0		
Total		14746	100.0		

CCXC330 Q17_h_2 : YP thinks people in their classes will be viewing their main social networking profile in the future

-					Cumulative
		Frequency	Percent	Valid Percent	Percent
Valid	1 Yes	1222	8.3	100.0	100.0
Missing	-10 Not completed	13162	89.3		
	-1 NS/NA	362	2.5		
	Total	13524	91.7		
Total		14746	100.0		

CCXC331 Q17_h_3: YP thinks someone they met at a party will be viewing their main social networking profile in the future

		Frequency	Percent	Valid Percent	Cumulative Percent
Valid Missing	1 Yes -10 Not completed	818 13162	5.5 89.3	100.0	100.0
iviissirig	-10 Not completed	766	5.2		
	Total	13928	94.5		
Total		14746	100.0		

CCXC File

CCXC332 Q17_h_4: YP thinks family will be viewing their main social networking profile in the future

-					Cumulative
		Frequency	Percent	Valid Percent	Percent
Valid	1 Yes	1232	8.4	100.0	100.0
Missing	-10 Not completed	13162	89.3		
	-1 NS/NA	352	2.4		
	Total	13514	91.6		
Total		14746	100.0		

CCXC333 Q17_h_5: YP thinks teachers or professors will be viewing their main social networking profile in the future

		Frequency	Percent	Valid Percent	Cumulative Percent
Valid	1 Yes	367	2.5	100.0	100.0
Missing	-10 Not completed	13162	89.3		
	-1 NS/NA	1217	8.3		
	Total	14379	97.5		
Total		14746	100.0		

CCXC334 Q17_h_6: YP thinks school or college administration will be viewing their main social networking profile in the future

		Frequency	Percent	Valid Percent	Cumulative Percent
Valid	1 Yes	236	1.6	100.0	100.0
Missing	-10 Not completed	13162	89.3		
	-1 NS/NA	1348	9.1		
	Total	14510	98.4		
Total		14746	100.0		

CCXC335 Q17_h_7: YP thinks employers will be viewing their main social networking profile in the future

		Frequency	Percent	Valid Percent	Cumulative Percent
Valid Missing	1 Yes -10 Not completed	604 13162	4.1 89.3	100.0	100.0
	-1 NS/NA	980	6.6		
	Total	14142	95.9		
Total		14746	100.0		

CCXC336 Q17_h_8: YP thinks law enforcement will be viewing their main social networking profile in the future

		_	,	V :: 15	Cumulative
		Frequency	Percent	Valid Percent	Percent
Valid	1 Yes	190	1.3	100.0	100.0
Missing	-10 Not completed	13162	89.3		
	-1 NS/NA	1394	9.5		
	Total	14556	98.7		
Total		14746	100.0		

CCXC337 Q17_h_9: YP thinks government will be viewing their main social networking profile in the future

		Frequency	Percent	Valid Percent	Cumulative Percent
Valid	1 Yes	227	1.5	100.0	100.0
Missing	-10 Not completed	13162	89.3		
	-1 NS/NA	1357	9.2		
	Total	14519	98.5		
Total		14746	100.0		

CCXC338 Q17_h_10: YP thinks their boyfriend or girlfriend will be viewing their main social networking profile in the future

-					Cumulative
		Frequency	Percent	Valid Percent	Percent
Valid	1 Yes	1007	6.8	100.0	100.0
Missing	-10 Not completed	13162	89.3		
	-1 NS/NA	577	3.9		
	Total	13739	93.2		
Total		14746	100.0		

CCXC339 Q17_h_11: YP thinks total strangers will be viewing their main social networking profile in the future

					Cumulative
		Frequency	Percent	Valid Percent	Percent
Valid	1 Yes	377	2.6	100.0	100.0
Missing	-10 Not completed	13162	89.3		
	-1 NS/NA	1207	8.2		
	Total	14369	97.4		
Total		14746	100.0		

CCXC340 Q17_h_12: YP thinks other people will be viewing their main social networking profile in the future

_		Frequency	Percent
Missing	-10 Not completed	13162	89.3
	-1 NS/NA	1584	10.7
	Total	14746	100.0

CCXC350 Q18_a: YP trusts that their main social networking site will not use their personal information for any other purpose

					Cumulative
		Frequency	Percent	Valid Percent	Percent
Valid	1 Strongly Disagree	45	.3	2.9	2.9
	2	92	.6	6.0	8.9
	3	304	2.1	19.7	28.5
	4	590	4.0	38.2	66.7
	5 Strongly Agree	515	3.5	33.3	100.0
	Total	1546	10.5	100.0	
Missing	-10 Not completed	13162	89.3		
	-1 NS/NA	38	.3		
	Total	13200	89.5		
Total		14746	100.0		

CCXC351 Q18_b: YP feels that the privacy of their personal information is protected by their main social networking site

					Cumulative
		Frequency	Percent	Valid Percent	Percent
Valid	1 Strongly Disagree	47	.3	3.0	3.0
	2	90	.6	5.8	8.9
	3	319	2.2	20.7	29.6
	4	642	4.4	41.6	71.2
	5 Strongly Agree	445	3.0	28.8	100.0
	Total	1543	10.5	100.0	
Missing	-10 Not completed	13162	89.3		
	-1 NS/NA	41	.3		
	Total	13203	89.5		
Total		14746	100.0		

CCXC352 Q18_c: YP believes most of the profiles they view on their main social networking site are exaggerated to make the person look more appealing

		Frequency	Percent	Valid Percent	Cumulative Percent
Valid	1 Strongly Disagree	151	1.0	9.8	9.8
	2	351	2.4	22.8	32.6
	3	485	3.3	31.5	64.0
	4	375	2.5	24.3	88.4
	5 Strongly Agree	179	1.2	11.6	100.0
	Total	1541	10.5	100.0	
Missing	-10 Not completed	13162	89.3		
	-1 NS/NA	43	.3		
	Total	13205	89.5		
Total		14746	100.0		

CCXC353 Q18_d: YP worries that they will be embarrassed by wrong information others post about them on their main social networking site

					Cumulative
		Frequency	Percent	Valid Percent	Percent
Valid	1 Strongly Disagree	452	3.1	29.3	29.3
	2	552	3.7	35.8	65.2
	3	337	2.3	21.9	87.0
	4	138	.9	9.0	96.0
	5 Strongly Agree	62	.4	4.0	100.0
	Total	1541	10.5	100.0	
Missing	-10 Not completed	13162	89.3		
	-1 NS/NA	43	.3		
	Total	13205	89.5		
Total		14746	100.0		

CCXC360 Q19_a: Frequency of YP using their main social networking site to find out what old friends are doing now

		Frequency	Percent	Valid Percent	Cumulative Percent
Valid	1 Never	37	.3	2.4	2.4
	2	137	.9	8.9	11.3
	3	418	2.8	27.1	38.4
	4	649	4.4	42.1	80.5
	5 Always	300	2.0	19.5	100.0
	Total	1541	10.5	100.0	
Missing	-10 Not completed	13162	89.3		
	-1 NS/NA	43	.3		
	Total	13205	89.5		
Total		14746	100.0		

CCXC361 Q19_b: Frequency of YP using their main social networking site to see what people have put as their status

		Frequency	Percent	Valid Percent	Cumulative Percent
Valid	1 Never	47	.3	3.1	3.1
	2	114	.8	7.4	10.5
	3	291	2.0	18.9	29.4
	4	601	4.1	39.1	68.6
	5 Always	483	3.3	31.4	100.0
	Total	1536	10.4	100.0	
Missing	-10 Not completed	13162	89.3		
	-1 NS/NA	48	.3		
	Total	13210	89.6		
Total		14746	100.0		

CCXC File CCXC362 Q19_c: Frequency of YP when using their main social networking site discovering apps because their friends have added them

					Cumulative
		Frequency	Percent	Valid Percent	Percent
Valid	1 Never	561	3.8	36.5	36.5
	2	445	3.0	28.9	65.4
	3	250	1.7	16.3	81.7
	4	167	1.1	10.9	92.5
	5 Always	115	.8	7.5	100.0
	Total	1538	10.4	100.0	
Missing	-10 Not completed	13162	89.3		
	-1 NS/NA	46	.3		
	Total	13208	89.6		
Total		14746	100.0		

CCXC363 Q19_d: Frequency of YP when using their main social networking site being tagged in photos

		Frequency	Percent	Valid Percent	Cumulative Percent
Valid	1 Never	48	.3	3.1	3.1
	2	131	.9	8.5	11.7
	3	350	2.4	22.8	34.5
	4	564	3.8	36.8	71.3
	5 Always	441	3.0	28.7	100.0
	Total	1534	10.4	100.0	u L
Missing	-10 Not completed	13162	89.3		
	-1 NS/NA	50	.3		
	Total	13212	89.6		
Total		14746	100.0		

CCXC364 Q19_e: Frequency of YP when using their main social networking site doing quizzes

		Frequency	Percent	Valid Percent	Cumulative Percent
Valid	1 Never	759	5.1	49.5	49.5
valiu					
	2	456	3.1	29.8	79.3
	3	180	1.2	11.7	91.1
	4	66	.4	4.3	95.4
	5 Always	71	.5	4.6	100.0
	Total	1532	10.4	100.0	
Missing	-10 Not completed	13162	89.3		
	-1 NS/NA	52	.4		
	Total	13214	89.6		
Total		14746	100.0		

CCXC File CCXC365 Q19_f: Frequency of YP when using their main social networking site reconnecting with people they have lost touch with

					Cumulative
		Frequency	Percent	Valid Percent	Percent
Valid	1 Never	106	.7	6.9	6.9
	2	280	1.9	18.2	25.1
	3	486	3.3	31.7	56.8
	4	447	3.0	29.1	85.9
	5 Always	216	1.5	14.1	100.0
	Total	1535	10.4	100.0	
Missing	-10 Not completed	13162	89.3		
	-1 NS/NA	49	.3		
	Total	13211	89.6		
Total		14746	100.0		

CCXC366 Q19_g: Frequency of YP when using their main social networking site tagging photos

		Frequency	Percent	Valid Percent	Cumulative Percent
Valid	1 Never	213	1.4	13.9	13.9
	2	311	2.1	20.4	34.3
	3	393	2.7	25.7	60.1
	4	358	2.4	23.4	83.5
	5 Always	252	1.7	16.5	100.0
	Total	1527	10.4	100.0	
Missing	-10 Not completed	13162	89.3		
	-1 NS/NA	57	.4		
	Total	13219	89.6		
Total		14746	100.0		

CCXC367 Q19_h: Frequency of YP when using their main social networking site using advanced search to look for specific types of people

					Cumulative
		Frequency	Percent	Valid Percent	Percent
Valid	1 Never	939	6.4	61.2	61.2
	2	276	1.9	18.0	79.2
	3	164	1.1	10.7	89.9
	4	83	.6	5.4	95.3
	5 Always	72	.5	4.7	100.0
	Total	1534	10.4	100.0	
Missing	-10 Not completed	13162	89.3		
	-1 NS/NA	50	.3		
	Total	13212	89.6		
Total		14746	100.0		

CCXC FIRE
CCXC368 Q19_i: Frequency of YP when using their main social networking site
maintaining relationships with people they do not get to see often

					Cumulative
		Frequency	Percent	Valid Percent	Percent
Valid	1 Never	105	.7	6.8	6.8
	2	223	1.5	14.5	21.4
	3	425	2.9	27.7	49.0
	4	491	3.3	32.0	81.0
	5 Always	292	2.0	19.0	100.0
	Total	1536	10.4	100.0	
Missing	-10 Not completed	13162	89.3		
	-1 NS/NA	48	.3		
	Total	13210	89.6		
Total		14746	100.0		

CCXC369 Q19_j: Frequency of YP when using their main social networking site using applications within the social networking site

		Frequency	Percent	Valid Percent	Cumulative Percent
Valid	1 Never	667	4.5	43.7	43.7
	2	429	2.9	28.1	71.8
	3	231	1.6	15.1	86.9
	4	118	.8	7.7	94.6
	5 Always	82	.6	5.4	100.0
	Total	1527	10.4	100.0	u.
Missing	-10 Not completed	13162	89.3		
	-1 NS/NA	57	.4		
	Total	13219	89.6		
Total		14746	100.0		

 ${\tt CCXC370~Q19_k:} \ Frequency of \ YP \ when \ using \ their \ main \ social \ networking \ site \ viewing \ other \ peoples' friends$

		Frequency	Percent	Valid Percent	Cumulative Percent
Valid	1 Never	228	1.5	14.9	14.9
	2	445	3.0	29.0	43.9
	3	448	3.0	29.2	73.1
	4	290	2.0	18.9	92.0
	5 Always	122	.8	8.0	100.0
	Total	1533	10.4	100.0	
Missing	-10 Not completed	13162	89.3		
	-1 NS/NA	51	.3		
	Total	13213	89.6		
Total		14746	100.0		

CCXC File
CCXC371 Q19_I: Frequency of YP when using their main social networking site connecting with people they otherwise would have lost contact with

					Cumulative
		Frequency	Percent	Valid Percent	Percent
Valid	1 Never	107	.7	7.0	7.0
	2	239	1.6	15.6	22.6
	3	474	3.2	31.0	53.6
	4	486	3.3	31.7	85.3
	5 Always	225	1.5	14.7	100.0
	Total	1531	10.4	100.0	
Missing	-10 Not completed	13162	89.3		
	-1 NS/NA	53	.4		
	Total	13215	89.6		
Total		14746	100.0		

CCXC372 Q19_m: Frequency of YP when using their main social networking site communicating with likeminded people

		Frequency	Percent	Valid Percent	Cumulative Percent
Valid	1 Never	533	3.6	34.8	34.8
	2	434	2.9	28.3	63.1
	3	330	2.2	21.5	84.6
	4	148	1.0	9.7	94.3
	5 Always	88	.6	5.7	100.0
	Total	1533	10.4	100.0	
Missing	-10 Not completed	13162	89.3		
	-1 NS/NA	51	.3		
	Total	13213	89.6		
Total		14746	100.0		

CCXC373 Q19_n: Frequency of YP when using their main social networking site finding people they have not seen for a while

-					Cumulative
		Frequency	Percent	Valid Percent	Percent
Valid	1 Never	126	.9	8.2	8.2
	2	299	2.0	19.5	27.8
	3	501	3.4	32.7	60.5
	4	435	2.9	28.4	89.0
	5 Always	169	1.1	11.0	100.0
	Total	1530	10.4	100.0	
Missing	-10 Not completed	13162	89.3		
	-1 NS/NA	54	.4		
	Total	13216	89.6		
Total		14746	100.0		

CCXC File CCXC374 Q19_o: Frequency of YP when using their main social networking site looking at the profiles of people they do not know

					Cumulative
		Frequency	Percent	Valid Percent	Percent
Valid	1 Never	501	3.4	32.7	32.7
	2	526	3.6	34.3	66.9
	3	282	1.9	18.4	85.3
	4	159	1.1	10.4	95.7
	5 Always	66	.4	4.3	100.0
	Total	1534	10.4	100.0	
Missing	-10 Not completed	13162	89.3		
	-1 NS/NA	50	.3		
	Total	13212	89.6		
Total		14746	100.0		

CCXC375 Q19_p: Frequency of YP when using their main social networking site contacting friends who are away from home

		Frequency	Percent	Valid Percent	Cumulative Percent
Valid	1 Never	134	.9	8.7	8.7
	2	219	1.5	14.3	23.0
	3	447	3.0	29.1	52.2
	4	498	3.4	32.5	84.6
	5 Always	236	1.6	15.4	100.0
	Total	1534	10.4	100.0	
Missing	-10 Not completed	13162	89.3		
	-1 NS/NA	50	.3		
	Total	13212	89.6		
Total		14746	100.0		

CCXC376 Q19_q: Frequency of YP when using their main social networking site sharing/posting photographs

					Cumulative
		Frequency	Percent	Valid Percent	Percent
Valid	1 Never	138	.9	9.0	9.0
	2	227	1.5	14.8	23.7
	3	403	2.7	26.2	50.0
	4	476	3.2	31.0	80.9
	5 Always	293	2.0	19.1	100.0
	Total	1537	10.4	100.0	
Missing	-10 Not completed	13162	89.3		
	-1 NS/NA	47	.3		
	Total	13209	89.6		
Total		14746	100.0		

CCXC File CCXC377 Q19_r: Frequency of YP when using their main social networking site joining groups

					Cumulative
		Frequency	Percent	Valid Percent	Percent
Valid	1 Never	278	1.9	18.1	18.1
	2	407	2.8	26.5	44.7
	3	385	2.6	25.1	69.8
	4	275	1.9	17.9	87.7
	5 Always	188	1.3	12.3	100.0
	Total	1533	10.4	100.0	
Missing	-10 Not completed	13162	89.3		
	-1 NS/NA	51	.3		
	Total	13213	89.6		
Total		14746	100.0		

CCXC378 Q19_s: Frequency of YP when using their main social networking site playing games

		Frequency	Percent	Valid Percent	Cumulative Percent
Valid	1 Never	760	5.2	49.7	49.7
	2	385	2.6	25.2	74.9
	3	198	1.3	12.9	87.8
	4	99	.7	6.5	94.3
	5 Always	87	.6	5.7	100.0
	Total	1529	10.4	100.0	
Missing	-10 Not completed	13162	89.3		
	-1 NS/NA	55	.4		
	Total	13217	89.6		
Total		14746	100.0		

CCXC379 Q19_t: Frequency of YP when using their main social networking site browsing their friends' friends

-					Cumulative
		Frequency	Percent	Valid Percent	Percent
Valid	1 Never	315	2.1	20.5	20.5
	2	491	3.3	32.0	52.5
	3	369	2.5	24.1	76.6
	4	252	1.7	16.4	93.0
	5 Always	107	.7	7.0	100.0
	Total	1534	10.4	100.0	
Missing	-10 Not completed	13162	89.3		
	-1 NS/NA	50	.3		
	Total	13212	89.6		
Total		14746	100.0		

CCXC File CCXC380 Q19_u: Frequency of YP when using their main social networking site updating their own status

					Cumulative
		Frequency	Percent	Valid Percent	Percent
Valid	1 Never	115	.8	7.5	7.5
	2	278	1.9	18.2	25.7
	3	410	2.8	26.8	52.6
	4	448	3.0	29.3	81.9
	5 Always	277	1.9	18.1	100.0
	Total	1528	10.4	100.0	
Missing	-10 Not completed	13162	89.3		
	-1 NS/NA	56	.4		
	Total	13218	89.6		
Total		14746	100.0		

CCXC381 Q19_v: Frequency of YP when using their main social networking site chatting with their friends using an inbuilt chatting tool provided by the social networking site

		Frequency	Percent	Valid Percent	Cumulative Percent
Valid	1 Never	144	1.0	9.4	9.4
Valla	2	226	1.5	14.7	24.1
	3	306	2.1	19.9	44.0
	4	438	3.0	28.5	72.5
	5 Always	422	2.9	27.5	100.0
	Total	1536	10.4	100.0	
Missing	-10 Not completed	13162	89.3		
	-1 NS/NA	48	.3		
	Total	13210	89.6		
Total		14746	100.0		

CCXC430 Q20_a: To manage YP's Internet use YP's parents have checked YP's files or folders on a computer for content

		Frequency	Percent	Valid Percent	Cumulative Percent
Valid	1 Never done this	1340	9.1	84.6	84.6
	2 Yes, once	175	1.2	11.0	95.6
	3 Yes, more than once	69	.5	4.4	100.0
	Total	1584	10.7	100.0	
Missing	-10 Not completed	13162	89.3		
Total		14746	100.0		

CCXC File

CCXC431 Q20_b: To manage YP's Internet use YP's parents have restricted the amount of time YP is allowed online

-					Cumulative
		Frequency	Percent	Valid Percent	Percent
Valid	1 Never done this	953	6.5	60.2	60.2
	2 Yes, once	356	2.4	22.5	82.6
	3 Yes, more than once	275	1.9	17.4	100.0
	Total	1584	10.7	100.0	
Missing	-10 Not completed	13162	89.3		
Total		14746	100.0		

CCXC432 Q20_c: To manage YP's Internet use YP's parents have accessed YP's email or other account without their knowledge or consent

		Frequency	Percent	Valid Percent	Cumulative Percent
	-				
Valid	1 Never done this	1511	10.2	95.4	95.4
	2 Yes, once	45	.3	2.8	98.2
	3 Yes, more than once	28	.2	1.8	100.0
	Total	1584	10.7	100.0	
Missing	-10 Not completed	13162	89.3		
Total		14746	100.0		

CCXC433 Q20_d: To manage YP's Internet use YP's parents have accessed YP's email or other account with their knowledge

					Cumulative
		Frequency	Percent	Valid Percent	Percent
Valid	1 Never done this	1364	9.2	86.1	86.1
	2 Yes, once	121	.8	7.6	93.8
	3 Yes, more than once	99	.7	6.3	100.0
	Total	1584	10.7	100.0	
Missing	-10 Not completed	13162	89.3		
Total		14746	100.0		

CCXC434 Q20_e : To manage YP's Internet use YP's parents have restricted the type of activities YP is allowed to use on the Internet

		Frequency	Percent	Valid Percent	Cumulative Percent
Valid	1 Never done this	1318	8.9	83.2	83.2
	2 Yes, once	165	1.1	10.4	93.6
	3 Yes, more than once	101	.7	6.4	100.0
	Total	1584	10.7	100.0	
Missing	-10 Not completed	13162	89.3		
Total		14746	100.0		

CCXC File

CCXC435 Q20_f: To manage YP's Internet use YP's parents have restricted use of a social networking site (e.g. Bebo)

		Frequency	Percent	Valid Percent	Cumulative Percent
Valid	1 Never done this	1439	9.8	90.8	90.8
	2 Yes, once	88	.6	5.6	96.4
	3 Yes, more than once	57	.4	3.6	100.0
	Total	1584	10.7	100.0	
Missing	-10 Not completed	13162	89.3		
Total		14746	100.0		

CCXC436 Q20_g: To manage YP's Internet use YP's parents have viewed YP's profile on their social networking site without their knowledge or consent

	-				
					Cumulative
		Frequency	Percent	Valid Percent	Percent
Valid	1 Never done this	1299	8.8	82.0	82.0
	2 Yes, once	147	1.0	9.3	91.3
	3 Yes, more than once	138	.9	8.7	100.0
	Total	1584	10.7	100.0	
Missing	-10 Not completed	13162	89.3		
Total		14746	100.0		

CCXC437 Q20_h: To manage YP's Internet use YP's parents have viewed asked for a password to access a computer or folder

		Frequency	Percent	Valid Percent	Cumulative Percent
Valid	1 Never done this	1288	8.7	81.3	81.3
	2 Yes, once	186	1.3	11.7	93.1
	3 Yes, more than once	110	.7	6.9	100.0
	Total	1584	10.7	100.0	
Missing	-10 Not completed	13162	89.3		
Total		14746	100.0		

CCXC438 Q20_i : To manage YP's Internet use YP's parents have installed filtering software to restrict access to certain types of sites

		Frequency	Percent	Valid Percent	Cumulative Percent
Valid	1 Never done this	1248	8.5	78.8	78.8
	2 Yes, once	180	1.2	11.4	90.2
	3 Yes, more than once	156	1.1	9.8	100.0
	Total	1584	10.7	100.0	
Missing	-10 Not completed	13162	89.3		
Total		14746	100.0		

CCXC File CCXC439 Q20_j: To manage YP's Internet use YP's parents have installed monitoring software on a computer

					Cumulative
		Frequency	Percent	Valid Percent	Percent
Valid	1 Never done this	1399	9.5	88.3	88.3
	2 Yes, once	107	.7	6.8	95.1
	3 Yes, more than once	78	.5	4.9	100.0
	Total	1584	10.7	100.0	
Missing	-10 Not completed	13162	89.3		
Total		14746	100.0		

CCXC440 Q20_k: To manage YP's Internet use YP's parents have examined browser history or cache

		Frequency	Percent	Valid Percent	Cumulative Percent
Valid	1 Never done this	1365	9.3	86.2	86.2
	2 Yes, once	129	.9	8.1	94.3
	3 Yes, more than once	90	.6	5.7	100.0
	Total	1584	10.7	100.0	
Missing	-10 Not completed	13162	89.3		
Total		14746	100.0		

CCXC441 Q20_I: To manage YP's Internet use YP's parents have monitored YP's mobile telephone records

		Frequency	Percent	Valid Percent	Cumulative Percent
Valid	1 Never done this	1368	9.3	86.4	86.4
	2 Yes, once	119	.8	7.5	93.9
	3 Yes, more than once	97	.7	6.1	100.0
	Total	1584	10.7	100.0	
Missing	-10 Not completed	13162	89.3		
Total		14746	100.0		

CCXC442 Q20_m: To manage YP's Internet use YP's parents have examined the content of YP's phone without their knowledge or consent

		Eve eve eve	Deveent	Valid Daysont	Cumulative
		Frequency	Percent	Valid Percent	Percent
Valid	1 Never done this	1443	9.8	91.1	91.1
	2 Yes, once	96	.7	6.1	97.2
	3 Yes, more than once	45	.3	2.8	100.0
	Total	1584	10.7	100.0	
Missing	-10 Not completed	13162	89.3		
Total		14746	100.0		

CCXC File

CCXC452 Comp_mm: Date online form completed: month

					Cumulative
		Frequency	Percent	Valid Percent	Percent
Valid	3	125	.8	7.9	7.9
	4	202	1.4	12.8	20.6
	5	515	3.5	32.5	53.2
	6	388	2.6	24.5	77.7
	7	296	2.0	18.7	96.3
	8	40	.3	2.5	98.9
	9	14	.1	.9	99.7
	10	4	.0	.3	100.0
	Total	1584	10.7	100.0	
Missing	-10 Not completed	13162	89.3		
Total		14746	100.0		

CCXC453 Comp_yr: Date online form completed: year

		Frequency	Percent	Valid Percent	Cumulative Percent
Valid Missing	2010 -10 Not completed	1584 13162	10.7 89.3	100.0	100.0
Total		14746	100.0		

CCXC File

Appendix - Online Questionnaire Images



ALSPAC Internet Use Survey



Welcome to the ALSPAC Internet Use On-Line Survey

We are conducting a study into how young people use the Internet, and would like to ask you about the sites you use, what you use those sites for, and how you manage any risks you encounter online. We are interested in this information because we want to understand not only how you use the Internet, but also how we might be able to make it a better place in the future.

The survey is completed anonymously, can be saved part way through and takes around 12 minutes to complete. We will be able to link this survey with other data that you have contributed to the ALSPAC study.

If questions turn grey, it means that they won't apply to you so please don't answer them!

Note that once you have clicked on the CONTINUE button at the bottom of each page you can not return to review or amend that page

Continue >

Top | Log out Copyright | Contact Us

Page 2

Online Surveys Develop, launch and analyse Web-based surveys



Data Protection

All data collected in this survey will be held anonymously and securely. No personal data is asked for or retained. Your responses can be linked to other data that you have provided us within the ALSPAC study, while retaining anonymity, for research purposes only.

Cookies, personal data stored by your Web browser, are not used in this survey.

Continue >

Copyright | Contact Us

Top | Log out

Top | Log out

About Online Surveys | Support | Contact Us Online Surveys Develop, launch and analyse Web-based surveys My Surveys Create Survey My Details Account Details Acc ALSPAC On Line Survey on Internet Use Clicking the Continue button at the end of each page will move you to the next set of questions. However, please note that once you have clicked on continue, you cannot return. 1. Do you have Internet access at home? Cyes CNo When did you first get the internet at home? C Less than 6 months ago
C Between 6 months and 1 year C Between 1 and 2 years ago
C More than 2 years ago 2. About how long have you been using the Internet? (enter number of years) 3. How many hours do you spend online per week? (enter number of hours - whole number only) 4. How much of your total time online does each of the following activities take up? ...Almost All None. 3 5 6 8 10 a. Information searching (e.g. for school or work, looking up news) 0 0 0 0 0 0 0 C 0 C **b.** Socialising (e.g. IM, social networking) 0 0 0 0 0 C 0 0 0 c. Leisure (e.g. playing games, watching video, listening to music) 0 0 0 C 0 0 0 0 C O d. E-commerce (e.g. shopping, banking) C e. Other (indicate how frequently you use it, and describe what it is below.) 5. Please give details of other activity if selected above. (Optional) Continue > Check Answers & Continue >

Copyright | Contact Us

About Online Surveys | Support | Contact Us

Online Surveys Develop, launch and analyse Web-based surveys



My Surveys Create Survey My Details Account Details Acco

Previous experience with the internet

	Never				Always
	1	2	3	4	5
a. Someone that you have not met face to face asked for your phone number	0	0	0	0	C
b. Someone that you have not met face to face asked about your interests or hobbies	С	O	С	О	0
c. Someone that you have not met face to face asked you to tell them your age and date of birth	С	C	0	C	C
d. Someone that you have not met face to face asked for your personal email	0	0	0	0	C
e. Someone that you have not met face to face asked for your full name	C	0	0	0	С
f. Someone that you have not met face to face asked you to give them the name of your school/college/ workplace	0	C	0	0	С
g. Someone that you have not met face to face asked you for your photograph	0	0	0	О	0
h. Someone that you have not met face to face asked you for your parents'	С	0	0	С	0
Visited chat rooms that are not moderated (this means that someone checks and approves the messages sometimes before or after they appear)	С	C	О	О	0
j. Been bullied over the internet	0	0	0	O	С
k. Received unwanted sexual comments over the internet	.0	0	0	0	0
I. Come across pornography on the internet	0	0	0	0	C
m. Been sent unsolicited (not asked for) sexual material over the internet	С	0	0	0	C
n. Come across violent or gruesome material on the internet	0	0	0	0	0
o. Come across racist or hateful material on the internet	0	0	0	О	0
p. Met someone face to face that you first met on the internet	0	0	0		0
q. Got junk e-mail or unwanted email	0	C	0	C	C
r. Have had personal information you disclosed misused by another person	С	0	0	C	0

Continue > Check Answers & Continue >

Online Surveys
Develop, launch and analyse Web-based surveys



Protecting yourself online

Use of instant messaging (MSN, Yahoo Messenger etc.) and/or Blogs and/or message boards?

7. Do you use instant messaging and/or Blogs and/or message boards?

8. When using instant messaging and/or Blogs and/or message boards which of the following do you usually do?

	Never Always						
	1	2	3	4	5		
If you meet someone with common interests ask them to continue the discussion in a private window	С	C	C	O	0		
b. Block messages from people you don't want to hear from	C	0	О	О	0		
c. When you first meet someone new, focus the discussion on neutral topics instead of talking too much about your personal life	0	0	С	0	0		
d. Hide your identity	0	0	0	0	С		
e. Avoid posting photos or videos of yourself that can be viewed by anyone	0	0	0	0	0		
f. Participate in forums that you know are not moderated	0	0	0	0	0		

9. Do you use email?

C Yes C No

10. When using email which of the following do you usually do?

	Never					
	1	2	3	4	5	
When sending out news and updates of your life, send your friends individual emails instead of copying all of them into a single email	С	С	С	С	С	
b. Delete emails so no-one can read them	С	С	С	С	0	

Use of Social Networking

11. Do you use social networking?

Cyes CNo

12. When using social networking which of the following do you usually do?

	Never Always					
	1	2	3	4	5	
a. Anonymize your online social networking profile (e.g. by using a nickname) so that other people cannot easily track you	С	С	С	С	0	
b. When participating in social networking, change your profile's settings to be more private so that only people who are in your friends list can see your profile	0	С	C	С	С	
c. When participating in social networking, change your profile's settings to be more private so that only people who are in your friends list can post comments and stuff in your profile	C	C	С	o	C	

Use and registration on Commercial Website

13. Do you browse and/or register on commercial web sites?

C Yes C No

14. When using a commercial web site which of the following do you usually do?

	Never						
	1	2	3	4	5		
a. Register your information only on websites that have a privacy policy	0	0	О	С	C		
b. Read the website's privacy policy before you register your information	0	0	С	С	С		
c. Enter incomplete information when asked to provide personal information in a web site	0	0	С	С	C		
d. Enter false information when asked to provide personal information in a web site	0	0	С	0	0		
e. Watch for ways to control what people send you online (such as check boxes that allow you to opt-in or opt-out of certain offers)	С	С	О	О	С		

The following questions are about your general computer use

	Never Always					
	1	2	3	4	5	
a. Minimise a browser window when someone comes into the room	0	С	0	0	С	
b. Hide or mislabel files to keep them private	0	0	0	0	0	
c. Check your computer for spy ware	0	С	0	0	c	
d. Delete the history file (that shows the websites you have visited)	0	О	0	0	C	
e. Delete unwanted cookies on your computer	0	0	0	0	C	
f. Use a pop up window blocker	C	С	0	0	0	

16. Your attitudes towards privacy

	Never	Never				
	1	2	3	4	5	
a. In general, how concerned are you about your privacy while you are using the internet?	С	С	С	С	С	

Continue > Check Answers & Continue >

Page 6 About Online Surveys | Support | Co Online Surveys Develop, launch and analyse Web-based surveys

	My Surveys Create Survey My Details Account	Details Accour
Social N	al Networking	
	neral questions about your social networking activities Do you have a social networking profile?	
-	Yes © No	
a.	a. Which social networking sites do you use? (whect all that agoly)	
	ПВеро	
	□ Myspace □ Facebook	
	□ Orkut	
	LiveJournal	
H	□ Friendster □ Plaxo	
	□ Twitter	
- 2	Other (please specify)	
b.	b. What is your main social networking site?	
C	C Bebo	
C	C Myspace	
C	C Orkut	
	C LiveJournal C Friendster	
C	C Plaxo	
0	C Twitter	
_ C	C Other (please specify):	
-	c. How long have you used your main social networking site?	
0	C Under two months	
	Between two months and six months	
0	C Between six months and a year C More than one year, but less than two	
	C For more than two years	
d.	d. On average, how often do you visit your main social networking profile(s)?	
0	C More than once a day C Daily	
C	Several times a week	
0	Once a week	
0	C Less than weekly, but more than once a month C Once a month	
0	C Not applicable	
e.	e. How many hours a week do you spend on your main social networking site?	
f.	f. How many friends do you have linked on your main social networking profile?	
g.	g. Who do you think is currently viewing your main social networking profile? (tick all that apply)	
(86	(select all that apply)	
	Friends	
	□ People in my classes □ Someone I met at a party	
	□ Family	
	☐ Teachers or professors ☐ School or college administration	
	Employers	
	□ Law enforcement	
	□ Government □ My boyfriend or girlfriend	
	□ Total strangers	
h. (se	h. Who do you think will be viewing your main social networking profile in the future? (tick all that apply) (select all that apply)	
	Friends	
	People in my classes	
	□ Someone I met at a party □ Family	
	☐ Teachers or professors	
	☐ School or college administration ☐ Employers	
	□ Law enforcement	
	□ Government	
	☐ My boyfriend or girlfriend ☐ Total strangers	
- 1	1. 1.1/di 31/dilyas	
18. Thin	Thinking about the information about yourself on social networking sites:	
	Strongly Blazara	

	Strongly Disagree Strongly Agree					
	1	2	3	4	5	
a. I trust that my main social networking site will not use my personal information for any other purpose	С	С	С	0	0	
b. I feel that the privacy of my personal information is protected by my main social networking site	С	С	0	0	0	
c. I believe most of the profiles I view on my main social networking site are exaggerated to make the person look more appealing	С	С	О	О	С	
d. I worry that I will be embarrassed by wrong information others post about me on my main social networking site	С	C	0	С	C	

19. Thinking about your main social networking site, how frequently, if ever, do you do the following?

	Never Always						
	1	2	3	4	5		
a. Finding out what old friends are doing now	0	0	0	0	0		
b. Seeing what people have put as their status	С	C	С	С	c		
c. Discovering apps because your friends have added them	0	С	0	С	С		
d. Being tagged on photos	0	С	c	C	C		
e. Quizzes	0	0	0	0	C		
f. Reconnecting with people you have lost touch with	c	О	С	0	C		
g. Tagging photos	0	0	0	0	С		
h. Using advanced search to look for specific types of people	0	О	0	С	С		
i. Maintaining relationships with people you don't get to see often	C	С	С	C	C		
j. Applications within the social networking site	C	С	С	С	C		
k. Viewing other people's friends	0	0	0	0	C		
I. Connecting with people you otherwise would have lost contact with	0	С	c	C	C		
m. Communication with likeminded people	0	0	С	С	C		
n. Finding people you haven't seen for a while	0	О	С	0	C		
o. Looking at the profiles of people you don't know	0	0	0	0	С		
p. Contacting friends who are away from home	0	О	0	С	С		
q. Sharing / posting photographs	С	С	С	C	C		
r. Joining groups	0	С	С	О	C		
s. Playing games	0	О	0	С	С		
t. Browsing your friends' friends	0	С	C	C	C		
u. Updating your own status	0	О	С	0	0		
v. Chatting with your friends using an inbuilt chatting tool provided by the social networking site	С	О	С	С	0		

Continue > Check Answers & Continue >

About Online Surveys | Support | Contact Us

Online Surveys Develop, launch and analyse Web-based surveys



My Surveys Create Survey My Details Account Details Acc

About your Parents

Questions about the amount of influence your parents have over your use of the internet 20. Which of the following have your parents ever done to manage your internet use? How often have they: Never done this Yes, once Yes, more than once a. Checked your files or folders on a computer for content b. Restricted the amount of time you are allowed online c. Accessed your email or other account without your knowledge or consent d. Accessed your email or other account with your knowledge e. Restricted the type of activities you are allowed to use on the internet f. Restricted use of a social networking site e.g Bebo g. Viewed your profile on your social networking site without your knowledge or consent 0 C 0 0 h. Asked for a password to access a computer or folder i. Installed filtering software to restrict access to certain types of sites 0 0 C j. Installed monitoring software on a computer k. Examined browser history or cache C O I. Monitored your mobile telephone records m. Examined the content of your phone without your knowledge or consent

Continue > Check Answers & Continue >

Top | Log out Copyright I Contact Us

Page 8

About Online Surveys | Support | Contact Us

Online Surveys
Develop, launch and analyse Web-based surveys



My Surveys Create Survey My Details Account Details Acco

End of Survey

Thank you for completing this survey. We hope you found it enjoyable.